

DSV Air & Sea Israel Global transport and logistics



+75,000 Employees









1,300Offices and logistics facilities



+90
Countries



160Billion DKK annual revenue (26 billion USD)



Group Operational Sustainability helps to drive our winning sustainability agenda



Internal (Scope 1 & 2)
Buildings, company cars, own fleet

External (Scope 3)
Subcontracted transport & other value chain

DSV's carbon footprint 2022

0.4 million

15.5 million

Science-based targets 2030*

50%

Reduction of absolute scope 1 and 2 emissions in our own control


30%

Reduction of absolute scope 3 emissions from our value chain

Examples of planned initiatives







Green LogisticsYour sustainable way forward

Green Logistics: A set of solutions that reduce the carbon footprint of your supply chain.

Track and trace your impact

CO₂ Reporting offers you the insights and analysis to drive reductions of your supply chain emissions.

> Measure your footprint

Rethink your logistics

Green Supply Chain Design & Optimisation helps you improve both your logistics and carbon footprint.

> Optimise and Reduce

Fuel your green transition

Sustainable Fuel Offerings let you reduce emissions without changing your operations.

> Collaborate on sustainable fuels

Compensate your carbon footprint

Carbon Offsetting allows you to invest in environmental projects to compensate for your CO2 emissions.


> Offset for carbon neutrality



DSV Air & Sea

DSV Road

DSV Solutions



EcoTransit Customer Report

Moving Towards Sustainable Logistics





















"DSW wants to become your partner for a more sustainable world."

Creating transparency about your carbon footprint is the first important step"

42,754



Total carbon footprint (tonnes)

CO2e WTW (t)

Your CO2e footprint equals:

3,718



Average households' CO2e emission

288,680,614

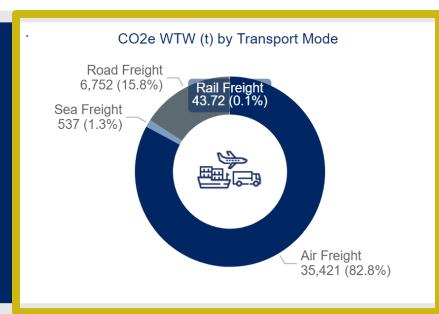


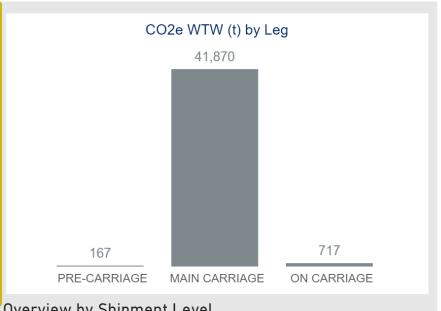
Kilometers driven by an average passenger car

Overview









Overview by Transport Mode

CO2e TTW (t)	CO2e WTW (t)	Ø CO2e WTW (g/tonne-km)		
29,021	35,421	708		
491	537	6.17		
5,223	6,752	86.98		
2.84	43.72	33.64		
34,738	42,754	198		
	29,021 491 5,223 2.84	29,021 35,421 491 537 5,223 6,752 2.84 43.72		

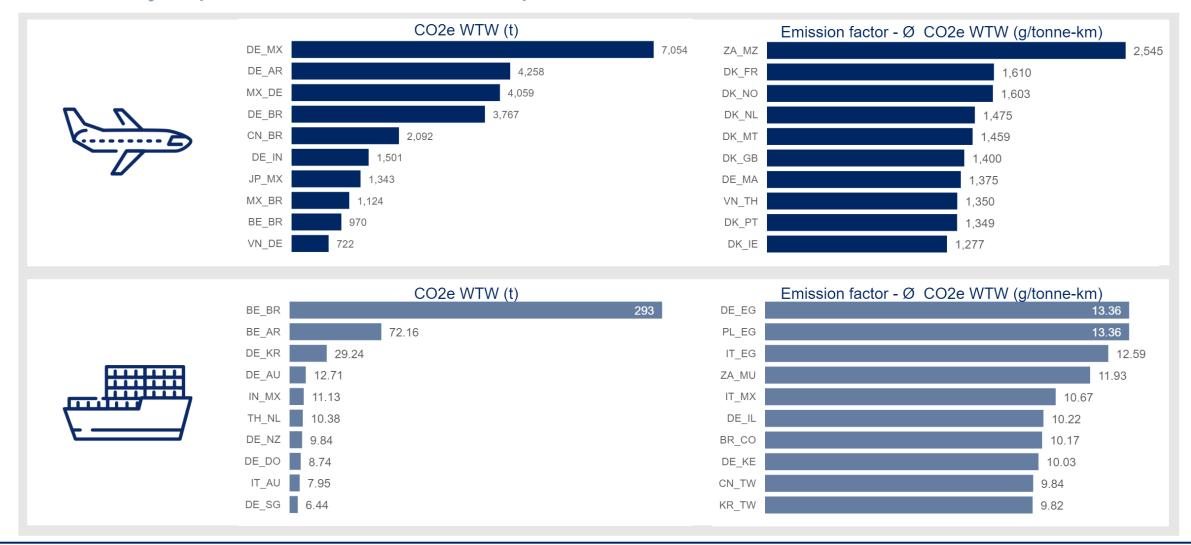
Transport Mode	Cargo Moved (t)	Shipment Count
Air Freight	5,273	12,546
Sea Freight	16,569	731
Road Freight	83,661	34,403
Rail Freight	99.36	18.00
Total	105,602	47,698



	Α	В	F	G		J	L	Р	X	AB	AK	AL
	Shipment Key	Shipment	Origin	Origin	Destination	Destination	Cargo	Distance	CO2	CO2	CO2e	Ø CO2e WTW
		Transport	Country	Location	Country	Location	Moved	Total (km)	T.T.W.	W.T.W.	WTW	(g/tonne-km)
4		Mode					(t)		Total (t)	Total (t)	Total (t)	
5	4227117888	Sea	KR	Pusan	IL	Ashdod	10.20	15,322	0.7	0.74	0.75	5
6	4227118753	Air	US	New York	IL	Tel Aviv	0.07	9,211	0.4	0.40	0.41	690
7	4227118754	Air	US	New York	IL	Tel Aviv	0.23	9,211	1.3	1.42	1.48	690
8	4227118757	Air	US	San Francisco	IL	Tel Aviv	0.05	12,016	0.4	0.40	0.42	759
9	4227118775	Air	SG	Singapore	IL	Tel Aviv	0.16	8,158	0.8	0.96	0.97	750
10	4237100121	Air	DE	Munich	IL	Tel Aviv	0.02	2,750	0.0	0.03	0.03	695
11	4237100169	Sea	SI	koper	IL	Haifa	33.24	2,996	1.3	1.48	1.51	15
12	4237100251	Air	KR	SEOUL	IL	Tel Aviv	0.19	8,135	1.0	1.14	1.15	767
13	4237100273	Air	US	San Francisco	IL	Tel Aviv	1.92	12,016	15.2	16.92	17.54	759
14	4237100309	Air	US	New York	IL	Tel Aviv	0.30	9,211	1.6	1.81	1.88	690
15	4237100376	Air	SG	Singapore	IL	Tel Aviv	0.18	8,158	1.0	1.11	1.13	750
16	4237100462	Air	CN		IL	Tel Aviv	2.54	8,073	11.6	13.24	13.43	655
17	4237100480	Air	SG	Singapore	IL	Tel Aviv	0.16	8,158	0.8	0.96	0.97	750
18	4237100585	Air	JP	Tokyo	IL	Tel Aviv	0.10	9,299	0.5	0.60	0.61	679
19	4237100615	Air	US	New York	IL	Tel Aviv	0.17	9,211	0.9	1.02	1.06	690
20	4237100617	Air	US	San Francisco	IL	Tel Aviv	3.25	12,016	25.7	28.62	29.66	759
21	4237100628	Air	DE	Frankfurt	IL	Tel Aviv	0.41	3,048	0.6	0.66	0.67	543
22	4237100641	Air	US	New York	IL	Tel Aviv	0.38	9,211	2.1	2.34	2.43	690
23	4237100745	Air	CN	Qingdao	IL	Tel Aviv	0.99	7,870	4.7	5.35	5.42	697
24	4237100882	Air	US		IL	Tel Aviv	0.17	12,016	1.4	1.53	1.59	759
25	4237100884	Air	CN	Shenzhen	IL	Tel Aviv	0.85	7,796	3.7	4.26	4.32	653
26	4237100940	Air	SG	Singapore	IL	Tel Aviv	0.17	8,158	0.9	1.03	1.05	750
27	4237100941	Air	SG	Singapore	IL	Tel Aviv	0.18	8,158	0.9	1.07	1.09	750

Details by top trade lanes and transport mode

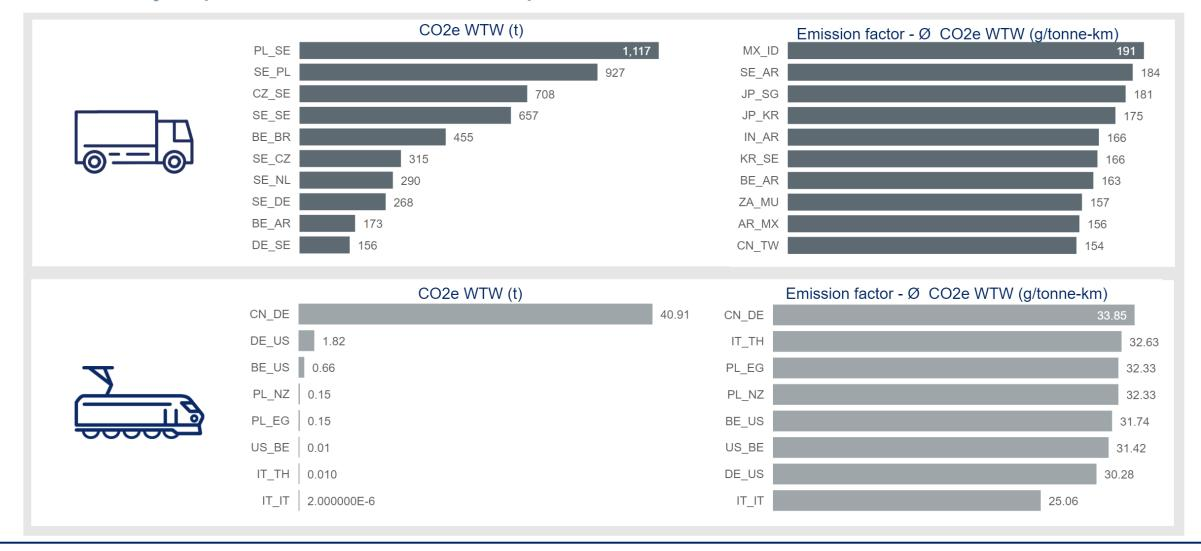
DEMO VERSION





Details by top trade lanes and transport mode

DEMO VERSION





Other air pollutants by mode

DEMO VERSION



